

Digital Economy Analytics Platform (DEAP) Overview

Enhancing Utilization and Impacts of Broadband Enabled
Applications and Processes



What is DEAP?

Online platform provided by SNG, the world leader of broadband econometrics. **DEAP** is built on SNG's **database** – the world's largest on broadband utilization and impacts




- Regional Planning and Economic Development
- Policy and Program Development Senior Government
- Improving Productivity and Competiveness of Individual Organizations and Businesses
- ISPs and Public Utilities



Tools for Tracking and Analysis: The SNG Approach

The SNG Approach for evidence-based decision making:

- Digital Economy Analytics Platform (DEAP):
 Online intelligence platform for real time comparative analysis of key categories by SNG personnel and clients.
- Digital Economy index (DEi): A composite rating of broadband utilization by individual users and any grouping of users.
- Digital Economy Database: More than 13,000 responses from businesses /organizations and 5,500 households over the last two years.
- e-Solutions Benchmarking: Gathers unique and extremely detailed data directly from Internet users.





How Deep is DEAP?

- Insights for leveraging broadband for regional and economic development
- Unique Regional Data not available through other avenues
- Comparative analysis of region(s) and industrial sectors
- Actionable intelligence :
 - Identification of barriers, gaps and opportunities
 - DEi scorecards for sectors, regions and individual businesses



Identification of impacts for a more compelling adoption / utilization policy



Instant Access

- Online access for authorized users
- User friendly interface!
- See multiple metrics on one page
- Each page has predefined reports



Dashboards organized into **pages** focused on specific topics (e.g. Connectivity, Utilization, Impacts, etc.)

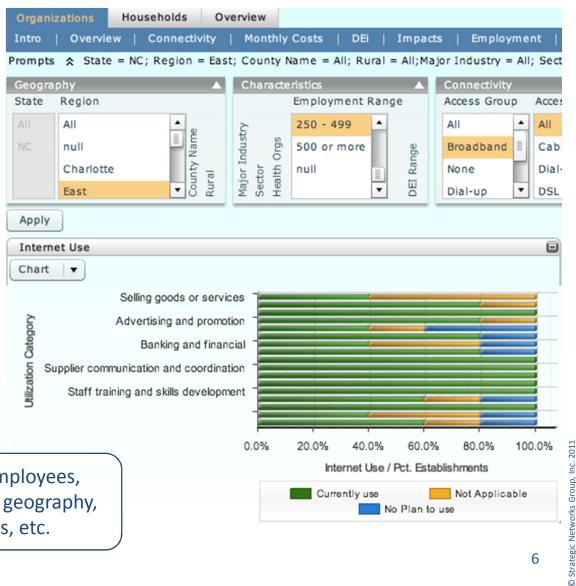


Navigate through your network

Straight to the point!

- Each dashboard page includes a set of prompts used for filtering the reports in numerous dimensions
- Run comparisons between regions / economic sectors
- Select your analysis from up to 400 data fields in SNG's data set

Type of connectivity, # of employees, industrial sector, time period, geography, household demographics, etc.





Dig DEAPer ...



Drill down to understand employment trends and **job creation numbers** attributed to Internet use ...





... as well as varying **economic impacts** (new revenues, cost savings, etc.).

Impacts Attributed to Internet Use

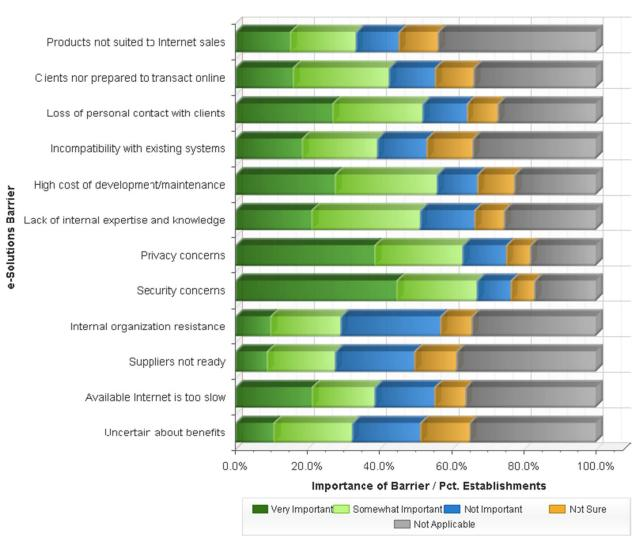
	Amount (\$M)	Percentage Impact
Share of Revenues	\$3,987.9	28.4%
Operating Cost Savings	\$51.7	1.5%
Capital Expenditures	\$14.3	3.0%



Analyze barriers to utilization

Get insights!

- See utilization among 17 core applications and processes, plus additional uses
- Uncover barriers
 to increased
 utilization, skills
 needed
- Determine gaps and opportunities for enhanced utilization





Uncover high job growth areas

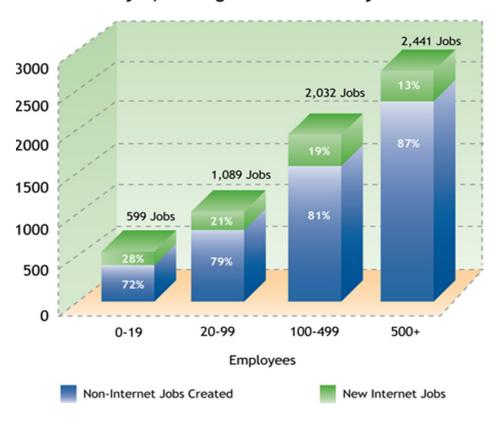
It's all about impacts

- Job creation by size of organization, economic sector, geographical area...
- Broadband utilization impacts on revenues
- Broadband benefits and cost savings

The smaller the business, the bigger the Internet's impact on jobs

Jobs Created

During 12 month period (2009-2010) By 1,018 Organizations Surveyed





Take the Next Step

- Use your data to overcome barriers and improve utilization
- Enhance your citizens' quality of life
- Grow your region's economic opportunities
- Create jobs

Contact SNG and go **DEAP** for a full demonstration!





Thank-you



Michael Curri, CEO Strategic Networks Group, Inc.

Derek Murphy, Vice President Strategic Networks Group, Inc.

★ +1.250.226-7182 dmurphy@sngroup.com

Let's connect!

www.sngroup.com

